

## **Amelia Earhart**

The focus of our learning over the next few weeks in English is Amelia Earhart and her wonderful life.

We'll be learning how to rite a non-chronological report about Amelia. recognise the features of a report, answer to questions about Amelia Earhart and then write our own report, including facts about her life! Amelia was known for being a world famous pilot so today I want you to make your own paper aeroplane and go on your own adventures like Amelia.

Can you land in Africa? Australia? North or South America?

Can you fly around your globe?

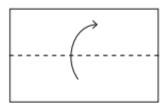
Follow the instructions to create your own plane!

## How to Make a Paper Aeroplane

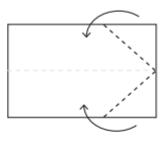


You will need a piece of A4-sized paper.

2

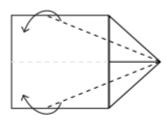


Make a line in the centre by folding the paper in half longways then opening it out flat. 3



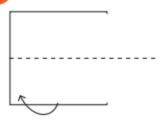
Fold in two of the corners so they meet at the centre fold.

4



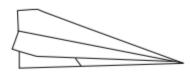
Fold the outer edges in again to meet at the centre fold.





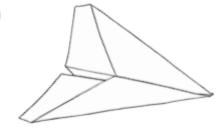
Turn the paper over and then fold it in half in the middle.

6



Fold down the wings on each side so that they meet with the bottom of the plane.

7



Your plane is ready to fly! How far can you make it go?